
Turn Your Neighborhood Into a Place for Play

A Guide for Creating Welcoming and Inclusive Spaces for Children

Every child deserves a safe and welcoming place to play. Play is essential for children's physical, social, and emotional development. It helps them learn how to interact with others, solve problems, and use their imaginations. Unfortunately, many neighborhoods lack adequate play spaces for children. This book provides a comprehensive guide for creating welcoming and inclusive spaces for children in neighborhoods. It covers everything from planning and design to funding and maintenance, and includes case studies of successful projects from around the world.



Playborhood: Turn Your Neighborhood Into a Place for

Play by Mike Lanza

★ ★ ★ ★ ★ 4.4 out of 5 Language : English File size : 5361 KB Text-to-Speech : Enabled Screen Reader : Supported Enhanced typesetting: Enabled : Enabled Word Wise Print length : 254 pages : Enabled Lending



Why Create a Place for Play in Your Neighborhood?

There are many benefits to creating a place for play in your neighborhood. Play spaces can help to:

- Improve children's physical health by providing opportunities for them to be active and get exercise
- Enhance children's social skills by providing a place for them to interact with other children and learn how to cooperate and resolve conflicts
- Foster children's creativity and imagination by providing them with a space where they can explore and create
- Promote community building by providing a place for people of all ages to gather and socialize
- Increase property values by making neighborhoods more attractive and desirable places to live

How to Create a Place for Play in Your Neighborhood

Creating a place for play in your neighborhood does not have to be difficult or expensive. With a little planning and effort, you can create a space that will be enjoyed by children of all ages. Here are a few tips to get you started:

- Identify a need. The first step is to identify a need for a place for play in your neighborhood. Talk to parents, children, and other residents to see if there is a demand for a new or improved play space.
- Find a location. Once you have identified a need, you need to find a location for your play space. The location should be safe, accessible, and visible. It should also be a place where children will feel comfortable playing.

- Design the play space. The design of your play space will depend on a number of factors, including the age of the children who will be using it, the size of the space, and the budget. Be sure to include a variety of play equipment that will appeal to children of all ages and abilities.
- Fund the play space. There are a number of ways to fund a play space, including grants, donations, and fundraising events. Be sure to explore all of your options before you start fundraising.
- Build the play space. Once you have funded your play space, you can begin construction. Be sure to use high-quality materials and follow all safety regulations.
- Maintain the play space. Once your play space is built, it is important to maintain it regularly. This includes cleaning the equipment, repairing any damage, and mowing the lawn. By properly maintaining your play space, you can ensure that it will be a safe and enjoyable place for children to play for years to come.


Case Studies

The following are a few case studies of successful place for play projects from around the world:

- The Adventure Playground in Copenhagen, Denmark. This playground is one of the most innovative and creative in the world. It is made from recycled materials and features a variety of play structures that challenge children's physical and mental abilities.
- The Children's Garden at the Brooklyn Botanic Garden in New York City. This garden is a beautiful and educational space where children can learn about nature and play in a variety of different ways.

The Millennium Park in Chicago, Illinois. This park is home to a number of play spaces, including the Jay Pritzker Pavilion, which features a giant slide and climbing wall.

Creating a place for play in your neighborhood is a great way to improve the lives of children and families. By following the tips in this book, you can create a space that will be enjoyed by children of all ages and abilities. So what are you waiting for? Get started today!




Playborhood: Turn Your Neighborhood Into a Place for

Play by Mike Lanza


★ ★ ★ ★ ★ 4.4 out of 5 Language : English File size : 5361 KB Text-to-Speech : Enabled Screen Reader : Supported Enhanced typesetting: Enabled Word Wise : Enabled Print length : 254 pages Lending : Enabled





Hockey Grit, Grind, Mind: The Ultimate Guide to Mental Toughness for Hockey Players

Hockey is a tough sport. It requires physical strength, skill, and endurance. But it also requires mental toughness. The ability to stay focused,...



Unlock Your Inner Artist: Embark on a Sketching Journey with Beginner Drawing Tip Quick Landscape Sketching Exercises

Embrace the Beauty of Nature Through Quick Landscape Sketching Are you drawn to the breathtaking beauty of nature and yearn to capture its essence through art? Sketching is...